

# Dairy trade under the EU – Japan Economic Partnership Agreement

### **EU-JAPAN BUSINESS ROUNDTABLE**

15 May 2019

Frank van Stipdonk Chairman of the Interfood Group Vice-Chairman of Eucolait



### **Outline**

- ➤ EU, Japan & global dairy market key figures
- ➤ EU Japan dairy trade
- Outcome and impact of the EU-Japan EPA for dairy



## Milk production & trade in Japan, the EU and the world



840 million tonnes


8% exported (outside of country/region of origin)



**167** million tonnes

13% exported

About 30% of production traded within single market



7,2 million tonnes

0,3% exported

Equivalent of 27% imported

Self-sufficiency around 73%

#### World: cow's milk production (share per region)



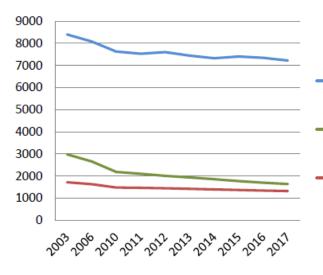
# Development of milk production in EU and Japan

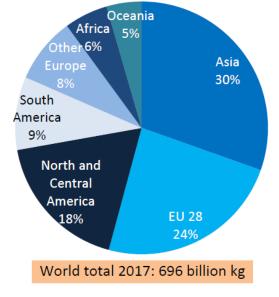
Milk Delivered (x 1000 tonnes)

Dairy Farms (x 10)

Dairy cows (x 1000)

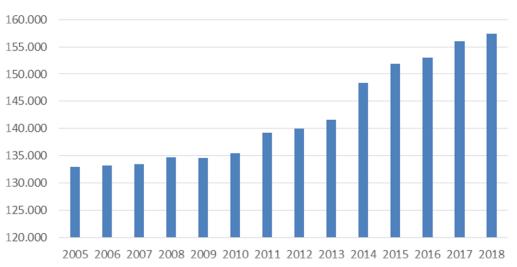
#### Milk production 2013-2017 in Japan





Source: IDF

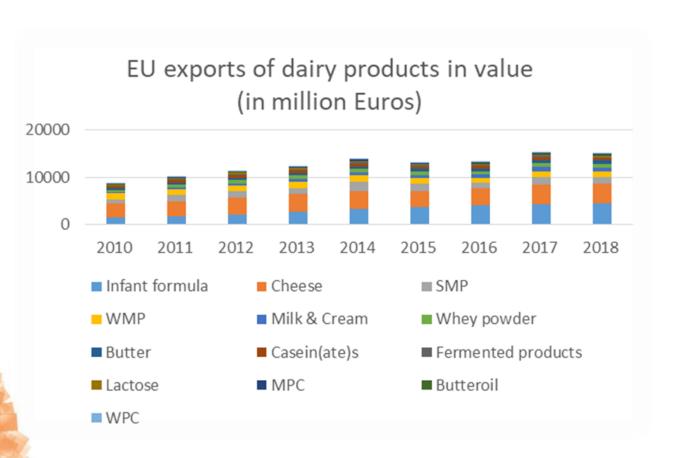
#### EU milk production 2005-2018 (in '000 tonnes)



Source: Eurostat



# EU dairy exports– Japan is an important partner



MAIN DESTINATIONS IN 2018 (€) China **United States Hong Kong** Saudi Arabia Japan Algeria Switzerland South Korea United Arab Emirates

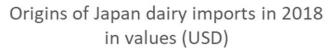
Australia

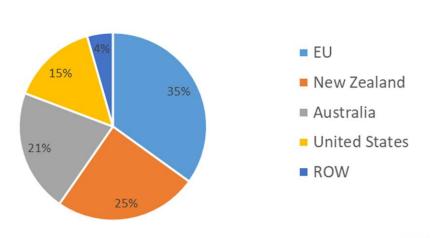
Indonesia Egypt Libyan Arap Jamahiriya

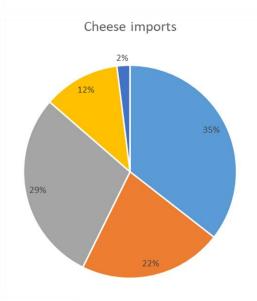
Source: Trade Data Monitor

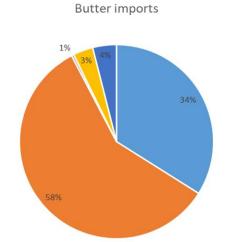


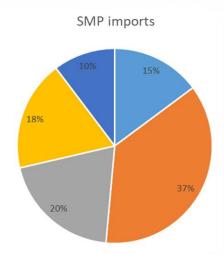
# Japan dairy imports by origin

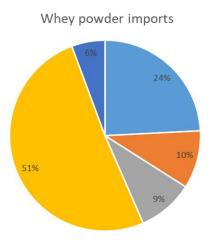














#### Concessions for dairy are good but complex and with long implementation periods

- Market access for cheese:
- Access for hard and mature cheese, cream cheese with fat content < 45% and grated or powdered cheese **liberalized over 15 years** in equal stages (all cheeses under 0406 90 except for soft cheeses)
- TRQ for <u>all other</u> cheeses heading to **0 duty in 15 years**, from 20 000 t to **31 000 t in year 15**, followed by indefinite TRQ growth, depending on consumption
- Current duty 29,8%
- Market access for butter/SMP/milk powder, butter milk powder and condensed milk:
- Pooled TRQ, quota-size of 12 857 t in ME, rising to 15 000 t in 10 years (in quota duty applies)
- In-quota duty for <u>condensed milk</u> will be 0
- Myriad of TRQs and duty reductions for whey derivatives
- ➤ Other concessions: TRQ for WMP for chocolate manufacturing, SMP for feed almost at zero duty, various concessions for liquid dairy products
  - **Protection of geographical indications**



### **Appreciation**

- Good and balanced agreement largest bilateral FTA of all time
- ➤ Japan is already EU's 2<sup>nd</sup> export market for cheese and 6th market for all dairy products
- ➤ The EPA will boost EU exports (of cheese in particular) but only gradually.
- Main competitors New Zealand and Australia will also enjoy preferential access through the Transpacific Partnership level playing field.
- Overall, the impact will be measured. EU exports may progressively compensate for some of the decline in domestic production and replace imports from other origins.
- > EU focus is on value added products, in particular cheeses.
- > Everything will depend on the growth of dairy consumption in Japan.
- EU dairy sector wishes to be an increasingly strong partner for Japan, supplying the Japanese market with high quality dairy products.



### - Thank you for your attention -

